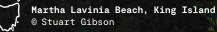

# ATDW-ONLINE USER GUIDE TRANSPORT LISTING







COME DOWN FOR AIR

Welcome to ATDW-Online, where you can create and manage your listing for free in the Australian Tourism Data Warehouse (ATDW).

# ATDW TRANSPORT LISTING

ATDW allows operators to easily promote their business or events on numerous digital platforms that connect directly to consumers.

All new listings and changes made to existing listings undergo a quality assurance process to ensure content quality standards are met. If you need help registering or updating your listing, or have any questions or feedback, please do not hesitate to contact Tourism Tasmania on 6165 5286, or email <u>atdw@tourism.tas.gov.au</u>.

✔ IMPORTANT INFORMATION: keep your listing up to date, listings automatically expire if they are not updated every 12 months. You will receive an email to remind you of the upcoming expiry date.

## Eligible products and listing guidelines

To check if your business is eligible for listing on the Australian Tourism Data Warehouse refer to the **Operator Listing Guidelines**. Contact Tourism Tasmania if you are unsure whether you meet the listing guidelines.

Tourism Tasmania publishes transport listings on ATDW-Online at its own discretion.

### Have you already registered for ATDW-Online?

If you are unsure if you already have an ATDW-Online account, please contact us at **atdw@tourism.tas.gov.au** or call 6165 5286.

If you have already registered for ATDW-Online but have forgotten your password:

- Go to <u>www.atdw-online.com.au</u> and click on the forgot password link.
- Enter your email address and a reset password email will be sent to you (your email address is also your user name for ATDW Online).
- Once you receive the email click on reset
   password. Once completed you will be
   returned to your ATDW-Online listing page.

#### Getting started on ATDW-Online

You will need to register your business and set up a user profile before you can create a listing for your product.

Only one business registration is required for multiple listings. If you would like to create multiple listings for different products, you will only need to complete the registration process once.

To register:

- ----- Go to <u>www.atdw-online.com.au</u>
- Click register now
- Choose the account type 'Tourism
   Operator' and enter your information. Fields
   marked with an asterisk \* are required fields.

#### How do I enter a new listing?

A new listing can take approximately 30 minutes to complete.

Guidance text will help you through this process. This will appear on the right hand side of the screen and is best viewed using a desktop or laptop computer.

Click on lets go to commence.

Choose **transport** from the listing category and follow the prompts on each screen.

The following are required fields (indicated with an asterisk \* against each menu item)

- ----- Name & description
- —— Hire type
- ----- Location
- ----- Contacts
- ----- Accessibility
- ----- Photos

 You will be prompted to complete a mandatory field before proceeding to the next one.
 Optional fields can be completed later.

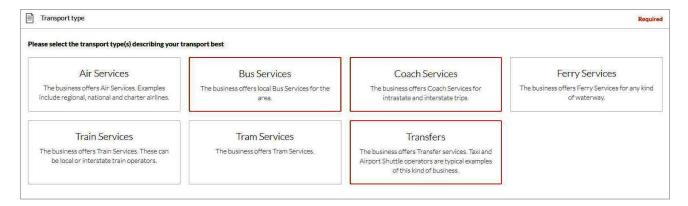
### Tips for creating your product description

- Start with your product's name and location, then outline its unique features and qualities.
   Follow this with additional information about the product.
- ----- Use short paragraphs with simple language.
- Do not use abbreviations. For example, write TV as television, BBQ as barbecue.

- Descriptions should not use bullet style dot points. The description must be in sentence format.
- Spell out numbers from one to ten and use figures for 11 and above – for example, six bookings, 66 travel agents. For larger numbers, write 11 million, not 11,000,000.
- Express the description in terms of what 'you will experience' what 'you can do', not what the product can do for them.

#### Transport type

Select the most appropriate transport type. If applicable select multiple hire types.



#### Location

If the transport departure point is different from the organisation address, select **define another address** and enter the address details.

Check that the drop pin is in the correct location on the map.

Physical address		Required
Organisation address		
15 Murray Street		
Hobert		
TAS, 7000		
Define another address		
Street address		
Franklin River		
Unit / Apartment / Suite / Building		
Lyell Highway		
Suburb		
Derwent Bridge		
State	Post code	
TAS	✓ 7140	
Map Satellite		
F	ranklin River Derwent Bridge ×	1.1
ETO		
and the second	Sea Hmy	

#### TRANSPORT LISTING

At least one point of contact is required.

Phone

#### Contacts

Enter your business contact details. These are the details that will appear on your listing.

#### Phone

Enter a minimum of one phone number for your business. Enter the phone number in full and do not use a space between the area code. For example: 0361234567 or 0412312312

#### Email

Remember to include the @ symbol in the email address.

#### Website

Enter the website for your business.

#### **Booking URL**

Does your business accept online bookings? If so, enter the booking URL.

#### Accessibility

Tick at least one of the options on the right.

- Company Connerts Scoperford Organisation	~	Secondary phone number (optional)	
Email			
Vhat email should customers contac	t you on?		
bookings@test.com			
Website URL			
rovide your attraction specific web	site address		
www.address.com/we-want-this-ur			
Booking URL		Ont	
	6 80 90		
www.a-booking-url-goes-here.		nter your direct booking URL here	

- Please select the accessibility of your attraction

  Actively welcomes people with access needs.

  Does not cater for people with access needs.
- Disabled access available, contact operator for details.

#### Adding and removing photos

Each listing must have at least one photo that meets the following image requirements:

- ----- Minimum photo size is 2048 x 1536 pixels
- ----- Landscape (horizontal) orientation only, not portrait
- ----- .jpg or .png format
- ----- Maximum photo size is 10MB
- ----- Images must showcase your business
- ----- Posters, brochures, logos or photos with written text are not accepted.
- Alternative Text (Alt text) is mandatory. Write a brief description of what is in the photo.
   This benefits the visually impaired and search engine optimisation (SEO).

Upload your photo/s and complete the optional and required fields (Alt text is mandatory).

#### Click Save Photo

To edit or adjust the photo click on the photo.

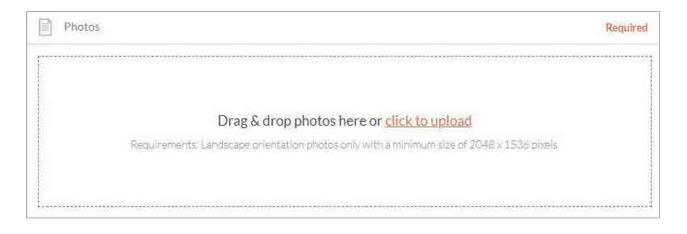
Once uploaded, organise your photos by dragging them into your preferred order. The image with the star symbol will appear first on ATDW distributor websites.

Click X to remove a photo.

A maximum of ten images are permitted.

All mandatory fields have now been completed. Complete the additional optional steps to enhance your listing or skip to page 7 for instructions on how to get your listing published.

Optional fields can be completed later by logging into your ATDW-Online account.



#### Videos

Enter a valid Youtube or Vimeo link (URL). Sample Youtube: http://www.youtube.com/watch/xxx Sample Vimeo: http://www.vimeo.com/xxxxxxxxxx

Once uploaded, arrange the videos by dragging them into your preferred order. The image with the star symbol will appear first on ATDW distributor websites.

Click X to remove a video.

A maximum of ten videos is allowed.

#### **Indicative prices**

Guidance text will help you through this process. This will appear on the right hand side of the screen and is best viewed using a desktop or laptop computer.

If you select **do not specify** then no further information is required.

If you choose to **provide a price range for your transport service(s)** specify the lowest and highest rates you offer.

Use the comments section if the rates vary according to the seasons, or if there are certain conditions guests should be made aware of.

#### **Opening hours**

What are the opening hours for the business? Include public holidays etc. Follow the guidance text for instructions.

#### **Internet access**

What kind of internet access is available to your customers?

#### Facilities

Select any facilities that are available to your customers.

#### Memberships

Does your business have a current membership? Tourism Tasmania lists certain memberships such as regional tourism organisation memberships where relevant. Contact Tourism Tasmania to find out more.

#### Accreditation

Is your business accredited with any industry bodies?

#### Social accounts

Where can customers find you on social media?

### Adding additional information for other transport services

If you have various types of transport services available, click the **Add a transport type** button at the bottom of the menu pane. This will allow you to provide specific information about the different transport types your business offers.

Once completed, click **transport** in the menu pane to navigate back to the main listing, click on a menu item and click on **summary** to review the main listing.

## Getting your listing published on ATDW-Online

Once all the mandatory steps have been completed, click **summary** to review all of your listing information and make any final changes. To navigate away from the summary screen click on one of the headings on the menu.

Once you are ready to submit your listing click **send for review**.

If any mandatory fields have not been completed the pop up window will provide further instructions.

Tourism Tasmania's quality assurance process will check that your listing meets eligibility requirements before publishing.

Tourism Tasmania may request any required documentation via email as there is no provision to submit attachments while registering on ATDW-Online.

You will receive an email advising when your listing has passed quality assurance and is published. If your listing does not pass the quality assurance process, Tourism Tasmania will advise you via email and explain which parts of the listing require updating.

IMPORTANT INFORMATION: keep your listing up to date, listings automatically expire if they are not updated every 12 months. You will receive an email to remind you of the upcoming expiry date.

#### TRANSPORT LISTING

#### Additional information

#### STATISTICS

Your product home screen contains an ATDW listing statistics report to keep track of your listing's performance across the entire ATDW distribution network. These reports are updated on a daily basis and can be accessed at any time throughout the year.



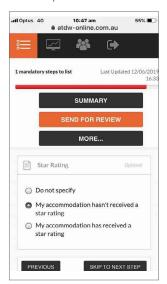
### DIFFERENT DISPLAY VIEWS FOR DESKTOP AND DEVICES

ATDW-Online is accessible on mobile, tablet, laptop or desktop. Larger screens provide the best user experience. On small devices or small monitors, the menu items collapse to the top of the screen.

Page displayed on a full size desktop screen:

Page view on a mobile phone:

ATTRACTION	Marriotts Falls and Junee Caves / Lenge Autoor244	t mandatory steps to flat
Attraction type Location Contacts	V Location	🖉 🔍 Phone 🕴 👩 Business Info
Accessibility Photos	B61	Enter vour phone number Alternate Business N
Q Videor	Tiyenna TAS 7140	Marriotts Falls and Ju Marriotts Falls and Ju
Dperring hours Map	Golde	Q Area X Q Region
Internet access Facilities Memberships Scoreditations	×	South Dervent Valley and C Termenia Hotertand Southern Termenia
Social accounts	🖂 Email + 🛷 P	rices 🥒
ADMIN Awards	Enter Your Email 1D This a	ttraction is free
Rocking roden Indigenous culture Front description	Website	
International reach	/ www.parks.tas.gov.su	
Activities Tourism organistations	Booking URL	
Accollectral		Add Bookins URL
Easers & Ownership	Company description	



#### TRANSPORT LISTING

Page displayed on a smaller device or small screen (menu items are at the top of the screen):

<b>:</b>		**	Q	•
ATDW-Onl	ine			Contact us Tourism Tasmania
Marriotts Falls and Junes Listing #: AU0087843	e Caves 🖋		1 mandatory steps to list	Last Updated 18/08/2016 11:54 O SUMMARY MORE Do not email operator
Cocation B61 Tyenna TAS 7140				+ ur phone number

### Page on a smaller device or small screen with the menu items expanded:

atdw	ATDW-Online	
	ACCCOMMODATION - Name & description • Accommodation Type /	Untitled 🖍 Lising F. AUC389510
1000	Location • Contacts •	Name & description Required
<b>**</b>		What's the name of the room?
Q		100 characters max
۲	Vales Official in & medicinal	How would you describe the room?
ERI I		Write a summary in 10 to 200 words
	Genesi soonuitte	
	[ [UNTITLED]	
	Name & description   Service Type   Protope	SKIP TO NEXT STEP



If you need help registering or updating your listing, or have any questions or feedback, please do not hesitate to contact Tourism Tasmania on 6165 5286 or email <u>atdw@tourism.tas.gov.au</u>.